The survey was conducted from March 15 to April 11, 2021.

All middle and high school students were invited to complete a survey for their school.

Of the 12,390 survey invitations sent to students 2,822 surveys were returned. 2,822/12,390 provides an official response rate of 23%

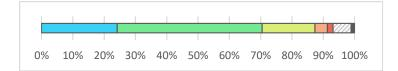
	Survey	Surveys	Resp.
School	Responses	Sent	Rate
Elementary Schools	0	0	n/a
Middle Schools	1,284	4,727	27%
High Schools	1,054	5,681	19%
6-12 Magnet Schools	412	1,102	37%
Alternative Schools	72	880	8%
Total	2,822	12,390	23%

I feel welcome at school

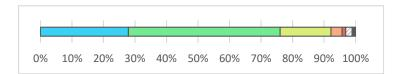
									22
					1	1			
0%	10%	20%	30%	40%	50%	60%	70%	80%	90% 100

Strongly Agree	27%	746
Agree	49%	1,363
Neither Agree nor Disagree	16%	456
Disagree	2%	62
Strongly Disagree	1%	37
Don't Know	3%	87
Not Applicable	2%	53
Total		2,804

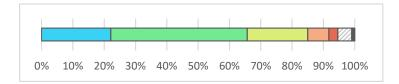
School staff members care about me



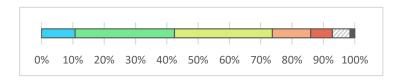
My teachers encourage me at school



School staff members treat students fairly



Students treat each other fairly



Strongly Agree	24%	676
Agree	46%	1,298
Neither Agree nor Disagree	17%	472
Disagree	4%	111
Strongly Disagree	2%	51
Don't Know	6%	162
Not Applicable	1%	30
Total		2,800

	Strongly Agree	28%	782
	Agree	48%	1,348
•	Neither Agree nor Disagree	16%	452
	Disagree	4%	98
•	Strongly Disagree	1%	32
Z	Don't Know	2%	57
	Not Applicable	1%	31
	Total		2,800

	Strongly Agree	22%	618
	Agree	44%	1,218
	Neither Agree nor Disagree	19%	539
	Disagree	7%	189
•	Strongly Disagree	3%	79
	Don't Know	4%	124
	Not Applicable	1%	27
	Total		2,794

	Strongly Agree	11%	300
	Agree	32%	887
•	Neither Agree nor Disagree	31%	874
	Disagree	12%	342
	Strongly Disagree	7%	193
Ø	Don't Know	6%	158
	Not Applicable	2%	42
	Total		2,796

Members of the school community value differences between people and groups

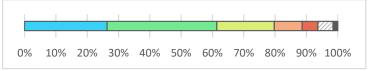
		_				_		_		2.2
										22
0%	10%	20%	30%	40%	50%	60%	70%	80%	90%	100%

	Strongly Agree	19%	525
	Agree	39%	1,092
•	Neither Agree nor Disagree	21%	591
	Disagree	5%	141
•	Strongly Disagree	3%	74
2	Don't Know	12%	324
	Not Applicable	1%	40
	Total		2,787

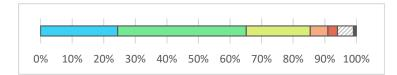
School staff members respect different aspects of my identity

										7
0%	10%	20%	30%	40%	50%	60%	70%	80%	90% 10)0%

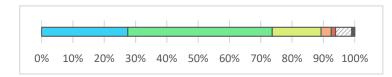
There are adults at school I feel I can talk to when I have a problem or concern



My school has a clear definition of respect



School staff members are trying to make the school better



Strongly Agree	26%	732
Agree	42%	1,163
Neither Agree nor Disagree	15%	424
Disagree	4%	102
Strongly Disagree	2%	52
🛛 Don't Know	9%	249
Not Applicable	3%	75
Total		2,797

	Strongly Agree	26%	736
	Agree	35%	980
	Neither Agree nor Disagree	18%	514
	Disagree	9%	248
	Strongly Disagree	5%	142
2	Don't Know	5%	134
	Not Applicable	2%	42
	Total		2,796

	Strongly Agree	24%	683
	Agree	41%	1,140
	Neither Agree nor Disagree	20%	567
	Disagree	6%	155
	Strongly Disagree	3%	85
Ø	Don't Know	5%	142
	Not Applicable	1%	26
	Total		2,798

Strongly Agree	28%	715
Agree	46%	1,198
Neither Agree nor Disagree	16%	404
Disagree	3%	86
Strongly Disagree	1%	36
🛛 Don't Know	5%	134
Not Applicable	1%	24

The school is clean and well-maintained

0%	10%	20%	30%	40%	50%	60%	70%	80%	90% 100%

Strongly Agree	31%	809
Agree	42%	1,096
Neither Agree nor Disagree	13%	331
Disagree	4%	97
Strongly Disagree	2%	39
Don't Know	6%	144
Not Applicable	3%	80
Total		2,596

2,597

Total

Comfortable temperatures are maintained in the classrooms

00/	1 ∩ 0/	200/	200/	100/	E 00/	60%	700/	000/	90% 100%
U% .	10%	20%	30%	40%	50%	00%	10%	80%	90% 100%

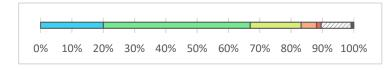
My school has people who connect me and my peers to mental health resources such as nurses counselors and social workers

	1
0% 10% 20% 30% 40% 50% 60% 70% 80% 90%	100%

Students participate in making important decisions at this school



My school communicates school practices and updates on a consistent basis



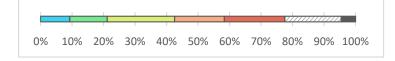
Strongly Agree	17%	452
Agree	36%	928
Neither Agree nor Disagree	18%	476
Disagree	14%	368
Strongly Disagree	5%	122
🛛 Don't Know	6%	146
Not Applicable	4%	98
Total		2,590

	Strongly Agree	23%	585
	Agree	41%	1,066
	Neither Agree nor Disagree	15%	393
	Disagree	5%	134
•	Strongly Disagree	3%	88
2	Don't Know	10%	256
	Not Applicable	3%	72
	Total		2,594

	Strongly Agree	11%	279
	Agree	34%	848
•	Neither Agree nor Disagree	26%	642
	Disagree	12%	309
	Strongly Disagree	5%	113
Ø	Don't Know	12%	291
	Not Applicable	1%	23
	Total		2,505

Strongly Agree	20%	501
Agree	47%	1,171
Neither Agree nor Disagree	16%	405
Disagree	5%	123
Strongly Disagree	1%	37
🖾 Don't Know	10%	238
Not Applicable	1%	21

People have an advantage at Vancouver Public Schools due to the color of their skin

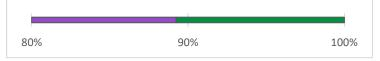


Strongly Agree	9%	231
Agree	12%	297
Neither Agree nor Disagree	21%	533
Disagree	16%	395
Strongly Disagree	19%	479
🛛 Don't Know	18%	447
Not Applicable	5%	113
Total		2,495

2,496

Total

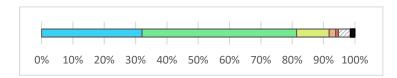
Have you had an issue or concern to discuss with your principal or other adult this year?



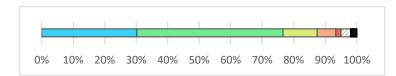
The school administrator(s) responded to my concerns whether or not he or she agreed with my views

				1	1		Í		4111	
0%	10%	20%	30%	40%	50%	60%	70%	80%	90%	100%

School staff members do their best to keep students safe



I know what to do in the event of an emergency at school



No	89%	2,223
Yes	11%	268
Total		2,491

Strongly Agree	17%	43
Agree	38%	95
Neither Agree nor Disagree	14%	34
Disagree	10%	25
Strongly Disagree	9%	23
Don't Know	11%	27
Total		247

	Strongly Agree	32%	749
	Agree	49%	1,153
•	Neither Agree nor Disagree	10%	244
	Disagree	2%	47
•	Strongly Disagree	1%	22
Ø	Don't Know	4%	89
	Not Applicable	1%	33
	Total		2,337

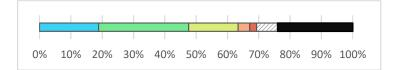
	Strongly Agree	30%	706
	Agree	46%	1,085
	Neither Agree nor Disagree	11%	253
	Disagree	6%	139
•	Strongly Disagree	2%	38
Ø	Don't Know	3%	73
	Not Applicable	2%	44
	Total		2,338

I understand the rules and expectations for behavior at school

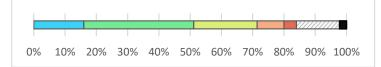
0%	10%	20%	30%	40%	50%	60%	70%	80%	90%	100%

Strongly Agree	42%	973
Agree	52%	1,215
Neither Agree nor Disagree	4%	87
Disagree	1%	12
Strongly Disagree	0%	9
Don't Know	1%	18
Not Applicable	1%	26
Total		2,340

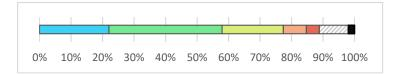
I feel safe riding the bus to and from school



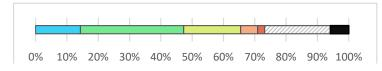
Staff response is fair and consistent when rules are broken or behavior expectations are not met



School staff members effectively discourage bullying and harassment



When my peers or I misbehave there are opportunities for us to repair the harm we may have caused our school community

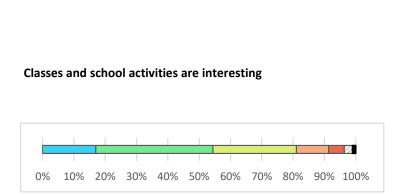


Strongly Agree	19%	440
Agree	29%	671
Neither Agree nor Disagree	16%	369
Disagree	4%	87
Strongly Disagree	2%	51
Don't Know	7%	156
Not Applicable	24%	560
Total		2,334

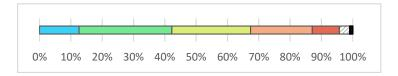
Strongly Agree	16%	373
Agree	35%	820
Neither Agree nor Disagree	20%	473
Disagree	9%	200
Strongly Disagree	4%	94
🗵 Don't Know	14%	321
Not Applicable	2%	52
Total		2,333

	Strongly Agree	22%	515
	Agree	36%	839
•	Neither Agree nor Disagree	19%	454
	Disagree	7%	171
	Strongly Disagree	4%	96
Ø	Don't Know	9%	215
	Not Applicable	2%	46
	Total		2,336

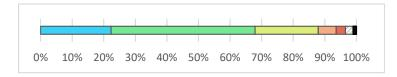
Strongly Agree	14%	334
Agree	33%	770
Neither Agree nor Disagree	18%	424
Disagree	5%	127
Strongly Disagree	2%	52



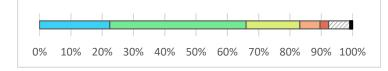
My teachers show me how our lessons relate to life outside of school



The feedback I receive from my teachers helps me learn



My school provides all students with the resources they need to succeed



2	Don't Know	21%	491
	Not Applicable	6%	136
	Total		2,334

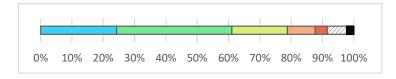
Strongly Agree	17%	384
Agree	37%	844
Neither Agree nor Disagree	27%	603
Disagree	10%	231
Strongly Disagree	5%	113
🗵 Don't Know	3%	59
Not Applicable	1%	24
Total		2,258

Strongly	Agree	13%	285
Agree		30%	670
Neither	Agree nor Disagree	25%	568
Disagree	e	20%	445
Strongly	v Disagree	9%	196
🛛 🛛 Don't Kr	งง	3%	75
Not App	licable	1%	21
Total			2,260

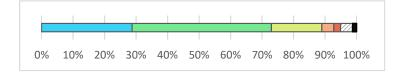
Strongly Agree	22%	504
Agree	46%	1,030
Neither Agree nor Disagree	20%	452
Disagree	6%	128
Strongly Disagree	3%	66
🛛 Don't Know	2%	55
Not Applicable	1%	23
Total		2,258

Strongly Agree	22%	506
Agree	44%	982
Neither Agree nor Disagree	17%	387
Disagree	6%	146
Strongly Disagree	3%	62
Don't Know	7%	153
Not Applicable	1%	19
Total		2,255

The counselor or other staff members are helping me think about my future after middle/high school



My teachers give me extra help when I need it

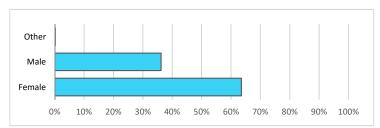


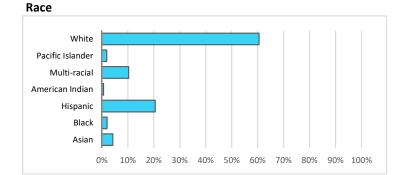
	24%	548
	37%	828
or Disagree	18%	400
	9%	199
е	4%	88
	6%	140
	2%	51
		2,254
	or Disagree e	37% or Disagree 18% 9% e 4% 6%

Strongly Agree	29%	648
Agree	44%	998
Neither Agree nor Disagree	16%	361
DisagreeStrongly Disagree	4% 2%	86 48
Don't Know	4%	85
Not Applicable	1%	29
Total		2,255

Demographics

Gender





English Language Learner



Female	64%	1,793
Male	36%	1,022
Other	0%	6
Total		2,822

Asian	4%	119
Black	2%	55
Hispanic	21%	579
American Indian	1%	18
Multi-racial	10%	290
Pacific Islander	2%	53
White	61%	1,708
Total		2,822

No	93%	2,636
Yes	7%	186



1,768 No 63% Yes 37% 1,053 2,822 Total

2,822

Total

No 0%

10%

20%

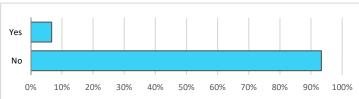
30%

40%

Free or Reduced Price Lunch

SPED

Yes



50%

60%

70%

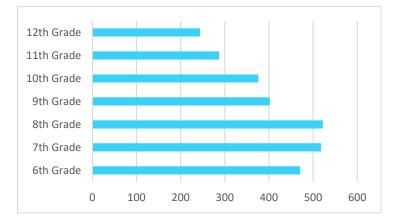
80%

90%

100%

No	93%	2,633
Yes	7%	189
Total		2,822

Student's Grade



6th Grade	17%	471
7th Grade	18%	518
8th Grade	18%	522
9th Grade	14%	402
10th Grade	13%	376
11th Grade	10%	287
12th Grade	9%	244
Total		2,822

Appendix A: Response Rates by School

	Survey	Surveys	Resp.
School	Responses	Sent	Rate
Alki	204	696	29%
Discovery	158	645	24%
Gaiser	255	880	29%
Jason Lee	214	655	33%
McLoughlin	184	1,034	18%
Jefferson	269	817	33%
Columbia River	261	1,172	22%
Fort Vancouver	245	1,557	16%
Hudson's Bay	191	1,148	17%
Skyview	329	1,721	19%
LCHS/Flex Acad	28	83	34%
		-	
iTech	159	505	31%
VSAA	253	597	42%
Fir Grove	0	31	0%
Gate	6	35	17%
	10	367	
Lieser- Open Doors			3%
Lieser- VHC	32	90	36%
Lieser- VVLA	24	357	7%
Total	2,822	12,390	23%